

4 HP Pneumatic Chain Saw

Powerful cutting of wood, polyethylene and plastic

Used successfully for many years in polyethylene plants, petrochemical industries, utilities, underground mines and marine applications

- Pneumatic power is safer than gas or electric in hazardous atmospheres and wet environments, including underwater applications
- Low maintenance and easy startup saw chain and motor are automatically oiled by two separate lubricating systems
- Powerful 4 HP motor at 90 PSI air pressure, 92 CFM
- Chain guard to protect operator
- Available with 15", 17", 21" and 25" cutting capacity
- .404 pitch Super Chisel saw chain is standard
- · Carbide-tipped and Ripping saw chain are optional



Model 5 1007 0040

25" cutting capacity



Air Tool Line Conditioner for underwater air tools to displace moisture. Developed to inhibit rust and corrosion of air motors. 1 quart/liter, order part number MS 9105.

| Model No. | Power | Cutting Capacity | PSI | CFM | Length with Bar | Weight (lbs.) | Air Connection | Hose ID |
|---------------------|-------|---------------------|-----|-----|--------------------|------------------|--|------------------|
| For General Use | | | | | | | | |
| 5 1007 0003 | 4 HP | 15" | 90 | 92 | 29" | 22 | 3/4" NPT (ID) | ⁵ /8" |
| 5 1007 0010 | 4 HP | 17" | 90 | 92 | 33" | 25 | ³ / ₄ " NPT (ID) | ⁵ /8" |
| 5 1007 0020 | 4 HP | 21" | 90 | 92 | 37" | 28 | 3/4" NPT (ID) | ⁵ /8" |
| 5 1007 0040 | 4 HP | 25" | 90 | 92 | 41" | 31 | 3/4" NPT (ID) | ⁵ /8" |
| For Underwater Use* | | | | | | | | |
| 5 1008 0030 | 4 HP | 21" | 90 | 92 | 37" | 29 | ³ / ₄ " NPT (ID) | ⁵ /8" |
| 5 1008 0040 | 4 HP | 25" | 90 | 92 | 41" | 31 | ³ / ₄ " NPT (ID) | 5/8" |

Carbide-Tipped Saw Chain

- More cutting efficiency with less down time stays sharp 25x longer and lasts 10x longer than regular-life saw chains
- Efficiently cuts tough materials, including plastics, railroad ties, utility poles, hardwoods and soft masonry materials
- Withstands severe cutting conditions that include sand, mud, salvage work, etc.
- Easily resharpened
- Available in 10", 15", 17", 21" and 25" lengths



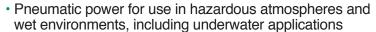
Also available: Super Chisel and Ripping saw chain in 10", 15", 17", 21" and 25" lengths

Guide Bars for wood and plastics also available. Contact CS Unitec for more information.





4 HP Pneumatic Chain Saw with Brake



- Low maintenance and easy startup saw chain and motor are automatically oiled by two separate lubricating systems
- Chain brake for stopping chain movement during kickback or repositioning of saw during cutting
- · Powerful cutting of polyethylene, plastics and wood
- 5 1027 series plastic-cutting chain saws come with integrated water feed
- .404 pitch Super Chisel saw chain is standard
- Carbide-tipped and Ripping saw chain are optional

| Model No. | Cutting Capacity | Length with Bar | Weight (lbs.) | | | | |
|---|---|--------------------|------------------|--|--|--|--|
| For Cutting We | ood, with brake | | | | | | |
| 5 1026 0010 | | | | | | | |
| 5 1026 0020 | 21" | 37" | 28 | | | | |
| 5 1026 0040 | 25" | 41" | 31 | | | | |
| For Cutting Plastic, with brake and water feed system | | | | | | | |
| 5 1027 0010 | 17" | 33" | 25 | | | | |
| 5 1027 0020 | 21" | 37" | 28 | | | | |
| <i>5 1027 0040</i> | 25" | 41" | 31 | | | | |
| 5 1027 9100 | 5 1027 9100 Pipe clamp for straight cutting of plastic. | | | | | | |
| For Underwate | er Use, with brak | e | | | | | |
| 5 1028 0010 | 17" | 33" | 25 | | | | |
| 5 1028 0020 | 21" | 37" | 28 | | | | |
| 5 1028 0040 | 25" | 41" | 31 | | | | |
| For Underground/Coal Mining Use, with brake | | | | | | | |
| 5 1029 0010 | 17" | 33" | 25 | | | | |
| 5 1029 0020 | 21" | 37" | 28 | | | | |
| 5 1029 0040 | 25" | 41" | 31 | | | | |

^{*} Optional 11" bar available on special order, Part No. 5 1005 7160. Contact CS Unitec for more information.





Series 5 1026, 5 1027, 5 1028 and 5 1029 Pneumatic chain saw with brake

Available with 11"*, 17", 21" and 25" cutting capacity


Pneumatic Chain Saw with Brake All Models

| Motor Power | 4 HP |
|----------------|---------------|
| PSI | 90 |
| CFM | 92 |
| Air Connection | 3/4" NPT (ID) |
| Hose ID | 5/8" |

New hydraulic chain saw with brake also available. Contact CS United for details.



Pipe clamp for straight cutting of HDPE and plastic pipe. For use with 5 1027 series. Part No. 5 1027 9100



Utility Pneumatic Chain Saw

- Ideal all-purpose air chain saw compact, lightweight and powerful
- Only 5.4 lbs., 10" capacity
- · Ideal for utilities, mines, construction and agriculture

| Model 5 1005 0010 | | | | |
|-------------------|---------------|--|--|--|
| Motor Power | 1.2 HP | | | |
| Cutting Capacity | 10" | | | |
| PSI | 90 | | | |
| CFM | 30 | | | |
| Length | 21" | | | |
| Weight | 5.4 lbs. | | | |
| Air Connection | 1/4" NPT (ID) | | | |







Hydraulic Chain Saws

Versatile, lightweight saw for utility and maintenance

(above/right)



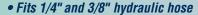
Up to 6.5 HP, high-torque gear motor


Open/closed hydraulic system

- Pistol grip with safety trigger lock and insulated handle
- Patented spool system eliminates heat generation, for safer operation
- Ideal for use in utilities, mines, construction and agriculture
- Pole saw models ACS-70 and ACS-80 feature nonconductive fiberglass pole for long reach (overall lengths: ACS-70 - 6.5'; ACS-80 - 7.5')
- Models ACS-70 and ACS-80 approved for live line work
- Optional hose swivel to eliminate tangled hoses (see below)

Optional 360° Hydraulic Hose Swivel (Part No. 640080)

- In-line, 2-hose hydraulic swivel
- Tools can be twisted 360° without tangling hoses
- Pressure balanced for optimal performance. even at full working pressure





Model ACH000-12 - Pistol Grip Saw

| Motor Power | Up to 6.5 HP | | |
|------------------------|-----------------------------|--|--|
| Handle | Pistol Grip | | |
| Motor Specifications | Oil Flow: | | |
| | 3-8 GPM @ 2000 PSI | | |
| Overall Length (w/bar) | 23" | | |
| Bar Length | 12" (14" and 16" optional*) | | |
| Weight | 5.8 lbs. | | |
| Hose Connection | ³ /8" JIC 37° | | |

^{*}For 14" bar, order no. ACH000-14; for 16" bar, order no. ACH000-16

Model ACS-70 - Pole Saw

Model ACS-70

Pole Saw with

optional 360°

Hydraulic Hose

Swivel (above/

| Motor Power | Up to 6.5 HP |
|-------------------------|----------------------------|
| Handle | Pistol Grip |
| Motor Specifications | Oil Flow: |
| | 3-8 GPM @ 2000 PSI |
| Overall Length (w/bar)* | 77" |
| Bar Length | 12" (14" and 16" optional) |
| Weight | 8.8 lbs. |
| Hose Connection | ³ /8" JIC 37° |

^{*}For 7.5 ft. overall length, order no. ACS-80

New hydraulic chain saw with bar lengths of 11" to 25" also available. Contact CS Unitec for details.



PowerGrit Air Utility Saw

Cut ductile iron pipe underground with minimal excavation

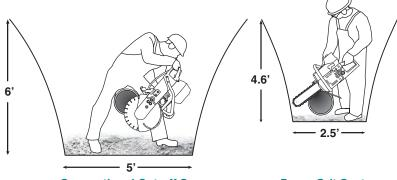


The PowerGrit system allows the user to perform the entire cut from one position – a feature especially helpful in reducing the amount of excavation required in underground cuts.

- Ideal for utility, commercial infrastructure, fire & rescue, construction and underwater applications
- Cut ductile iron (DI) pipe
- Patent-pending chain design with brazed layer diamond coating
- 00



- 15" and 20" bar length available
- Single-side access to pipe
- · Reduced excavation, labor time and operator effort
- · Improved control and operator safety
- Can cut concrete by changing to AirFORCE F4[™] diamond chain see page 36
- Double flat drive shaft eliminates Trantorque





PowerGrit System





| PowerGrit P | ipe Clamp – I | Order No. | PG 56-9960 |
|-------------|---------------|-----------|------------|
|-------------|---------------|-----------|------------|

12" capacity. Developed for use in underground pipe applications for safety, accuracy and ease of use. Solid, stable cutting platform that improves operator safety and cut precision in all applications.

| PowerGrit Accessories | | | | |
|---|------------|--|--|--|
| Description | Order no. | | | |
| 15" PowerGrit Chain | PG 52-3810 | | | |
| 20" PowerGrit Chain | PG 53-5080 | | | |
| PowerGrit Pipe Clamp (12" cap.; includes mounting axle) | PG 56-9960 | | | |



| Model No. | Power | No Load Speed | Max. Depth of Cut | Motor Specifications | Weight w/ Bar and Chain | No Load Torque (inlbs.) | Noise Level at 3 ft. |
|-------------------------------|--------|------------------|-------------------------|--------------------------|-------------------------------|-------------------------------|----------------------------|
| Pneumatic PowerGrit Chain Saw | | | | | | | |
| CS 536664-PG2* | 6.5 HP | 5700 RPM | 15" | 124 CFM @ 90 PSI (6 bar) | 32 | 104 | 88 dB |
| CS 536664-PG3** | 6.5 HP | 5700 RPM | 20" | 124 CFM @ 90 PSI (6 bar) | 33 | 104 | 88 dB |

*For 15" PowerGrit Saw and Pipe Clamp – Part No. CS 536664-PG2C **For 20" PowerGrit Saw and Pipe Clamp – Part No. CS 536664-PG3C

