DIAMOND CORE DRILLING



| Model | Catalog page | ♦ 🔌 Wet/Dry drilling | Spindle connection | Power input | Load speed |
|----------------------------------|-----------------|--|--|--------------------------------|-----------------------------------|
| DRY CORE DRILLING | | | | | |
| EHD 2000 S | 26 | 💥 up to 6" dia. | %" x 11 UNC | 13.6 Amp/ 110 Volt | 0-1,000/ 0-2,000 rpm |
| WET/DRY CORE DRILLING | | | | | |
| ETN 2001 P | 28 | $ \bigcirc up to 4" dia. $ $ \bigotimes up to 4" dia. $ | %" x 11 UNC 1 ¼" x 7 UNC | 15 Amp/ 110 Volt | 0-800/ 0-1,570 rpm |
| ETN 162/3 | 30 | ↓ up to 6 ¾" dia. ∅ up to 8" dia. | %" x 11 UNC 1 ¼" x 7 UNC | 19.5 Amp/ 110 Volt | 0-510/ 0-1,150/ 0-2,500 rpm |
| WET CORE DRILLING | | | | | |
| END 712 P | 32 | ⁵ / ₃₂ " to ³ / ₄ " dia. | M 12 x 1.5 male | 6 Amp/ 110 Volt | 0-8,000 rpm |
| END 1550 P | 34 | ¹ ⁄ ₄ " to 2 ⁵ ⁄ ₈ " dia. | Quick-Lock Connector %" x 11 UNC | 13 Amp/ 110 Volt | 1,800- 4,400 rpm |
| END 130/3.1 PO | 36 | 🛆 up to 6" dia. | %" x 11 UNC 1 ¼" x 7 UNC | 15 Amp/ 110 Volt | 600/ 1,300/ 2,800 rpm |
| CORE DRILL MOTORS | | | | | |
| EBM 352/3 | 39 | ↓ up to 14" ↓ dia. | 1¼" male | 20 Amp/ 110 Volt | 230/ 500/ 1,030 rpm |
| PLD 450 B | 39 | ↓ up to 18" dia. | 1¼" male | 30 Amp Circuit/ 110 Volt | 190/ 400/ 840 rpm |
| CORE DRILLING UNITS | | | | | |
| DBE 200 | 43 | 🛆 up to 8" dia. | %" and 1¼" x 7 UNC | 18 Amp/ 110 Volt | 450 rpm |
| ETN 162/3 PSA & ETN 162/3 PSV | 44 | $ \bigcirc \begin{array}{c} up \text{ to } 6 \frac{3}{6} \\ dia. \\ & \swarrow \\ up \text{ to } 8 \\ dia. \\ \end{array} $ | %" x 11 UNC & 1 ¼" x 7 UNC | 19.5 Amp/ 110 Volt | 0-510/ 0-1,150/ 0-2,500 rpm |
| EBM 352/3 PSA & EBM 352/3 PSV | 46 | O up to 14" dia. dia. | 1¼" male | 20 Amp/ 110 Volt | 230/ 500/ 1,030 rpm |
| PLD 450 SA | 47 | O up to 18" dia. dia. dia. | 1¼" male | 30 Amp/ 110 Volt | 190/ 400/ 840 rpm |

230 Volt machines are also available

E







FEATURES OF DIAMOND CORE DRILLS

With the widest range of diamond core drills, CS Unitec and EIBENSTOCK have models for cutting holes from 5/32" to 18" dia. in floors, walls and ceilings. Fast drilling of reinforced concrete, concrete, brick, block and stone with hand-held and rig-mounted wet and dry models. Ideal for professional drilling applications, EIBENSTOCK core drills are powerful and reliable and are available with a wide range of accessories.







The universal tool for installation holes up to Ø 6"

USE:

- Dry drilling up to 6" in internal brick, brickwork, blockwork and other abrasive materials
- Creating wall and roof openings for plumbing, heating and ventilation installations
- For electrical installation work including switches and sockets

FEATURES:

- Electronic soft start, temperature control and overcurrent cut-off
- Powerful 2-speed gearbox
- Mechanical safety clutch
- Additional handle variable adjustment for operator comfort and safety



SPECIFICATIONS

Power input Rated voltage Load speed No-load speed Drilling diameter Spindle connection Collar diameter Weight



MODEL NO. EHD 2000 S

13.6 Amp 110V~ 0-1,000/0-2,000 rpm 1,500/3,000 rpm holes up to 6" dia. M 18 male + 5/8" x 11 UNC 52mm 13 lbs.

Supplied

in a case without accessories

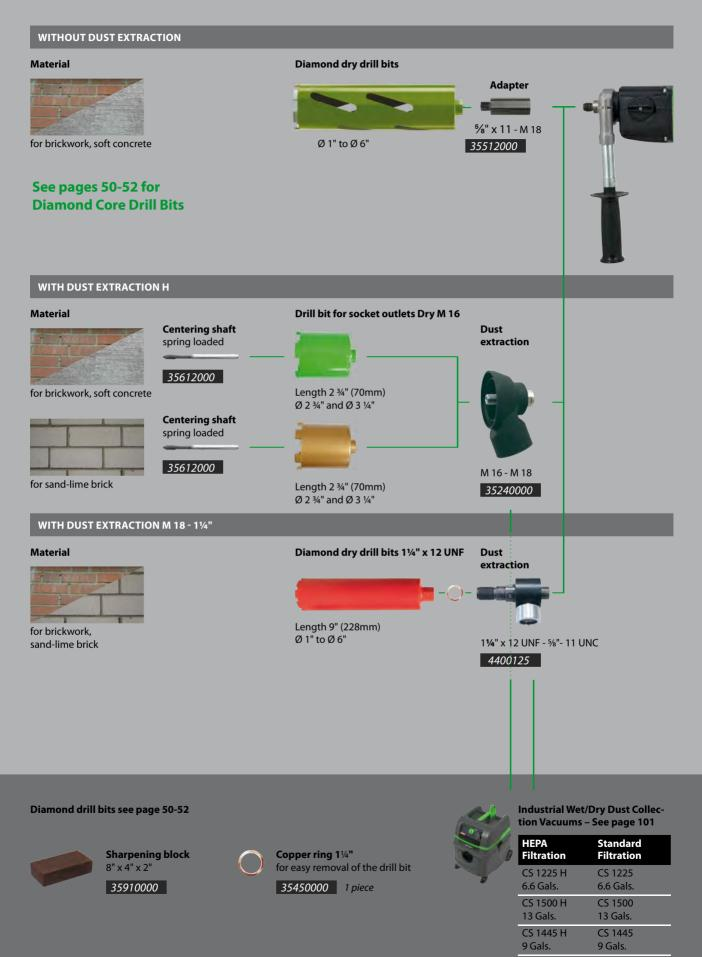


Concrete and stone drilling, grinding and sawing machines, when used with dust collection vacuums and accessories, offer additional protection to the operator. Users of this equipment should follow all OSHA and safety regulations. See page 101.





DIAMOND CORE DRILLING







Easy to use for holes up to Ø 4"

USE:

- Dry drilling in sand-lime brick, brickwork, clinker, brick and other abrasive materials as well wet drilling in reinforced concrete, natural stone and asphalt
- Plumbing, heating and ventilation construction, civil engineering, landscape construction

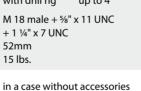
FEATURES:

- Electronic soft start, temperature control and GFCI overcurrent cut-off, optical overload indication
- 2-speed oil bath gearbox optimal lubrication
- Mechanical safety clutch
- Water supply on the gearbox extension
- Use for wet and dry drilling
- Additional handle variable adjustment on the collar



| SPECIFICATIONS | MODEL NO. ETN 2001 P | | | |
|--|--|--|--|--|
| Power input Rated voltage Load speed | 15 Amp 110 V ~ 0-800/0-1,570 rpm | | | |
| No-load speed Drilling diameter | 1,100/2,300 rpm free hand up to 3 ¼" with drill rig up to 4" | | | |
| Spindle connections Collar diameter Weight | M 18 male + ¾" x 11 UNC + 1 ¼" x 7 UNC 52mm 15 lbs. | | | |

Supplied







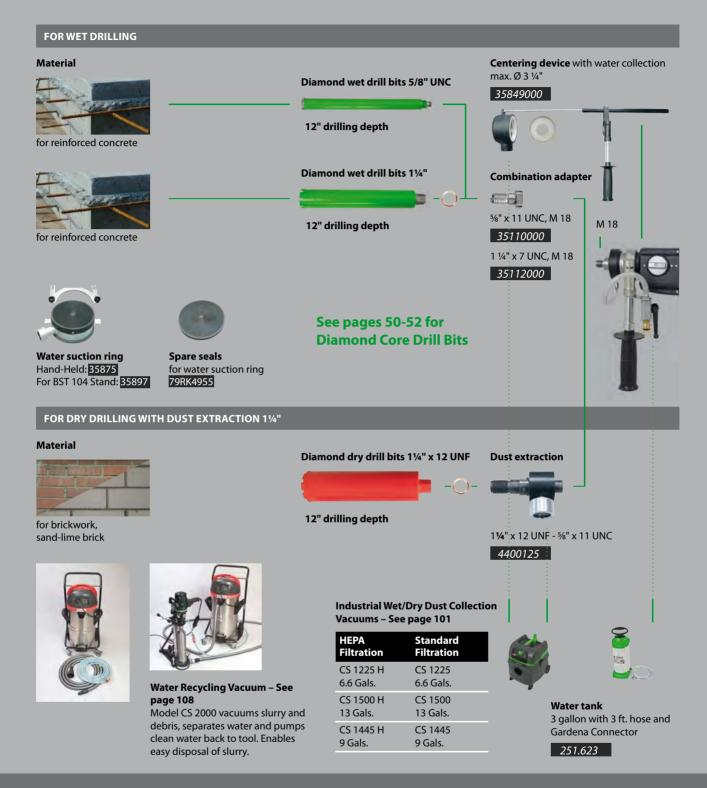


Concrete and stone drilling, grinding and sawing machines, when used with dust collection vacuums and accessories, offer additional protection to the operator. Users of this equipment should follow all OSHA and safety regulations. See page 101.









Diamond drill bits see page 50-52



Sharpening block 8" x 4" x 2" 35910000



for easy removal of the drill bit 35450000 1 piece

Copper ring 1¹/₄"

Guide ring for centering device Please name order no. $+ \emptyset$

358410... + 1", 1 ¼", 1 ½", 1 5%", 2", 2 ¼", 2 ¾", 3 ¼"



Drill rig BST 104/60 Specifications see page 41

29





Collar diameter Weight

Supplied

15 lbs. in a molded carrying case with water swivel and dust extraction, open wrench SW 32 + 41

60mm

Diamond wet-dry core drill ETN 162/3

The versatile drill for drilling up to Ø 6-3/8" in concrete (up to 3" by hand and 6-3/8" with drill stand)

USE:

- Dry drilling in sand-lime block, brick and other abrasive materials
- Wet drilling in reinforced concrete, natural stone and asphalt
- Plumbing, heating and ventilation construction, civil engineering, landscape construction

FEATURES:

- Newly developed, powerful 2,200 W motor, with high power reserves and a long lifetime
- Electronic soft start, temperature control and GFCI overcurrent cut-off, optical overload indication, constant speed
- Service-LED letting you know when the carbon brushes need changing (continues working approx. 10 working hours before shutdown)
- 3 speed oil bath gearbox for optimal lubrication in all working positions, due to the newly developed oil pump
- Mechanical safety clutch
- Combination spindle with integrated connection for centering rod – fast, precise spot drilling
- Ergonomic handle with large switch for control and comfortable drilling
- Changing system fast conversion between wet and dry applications
- Integrated level indicator on motor and handle
- Quick-mounting system attach the machine to BST 182 V/S without any tools

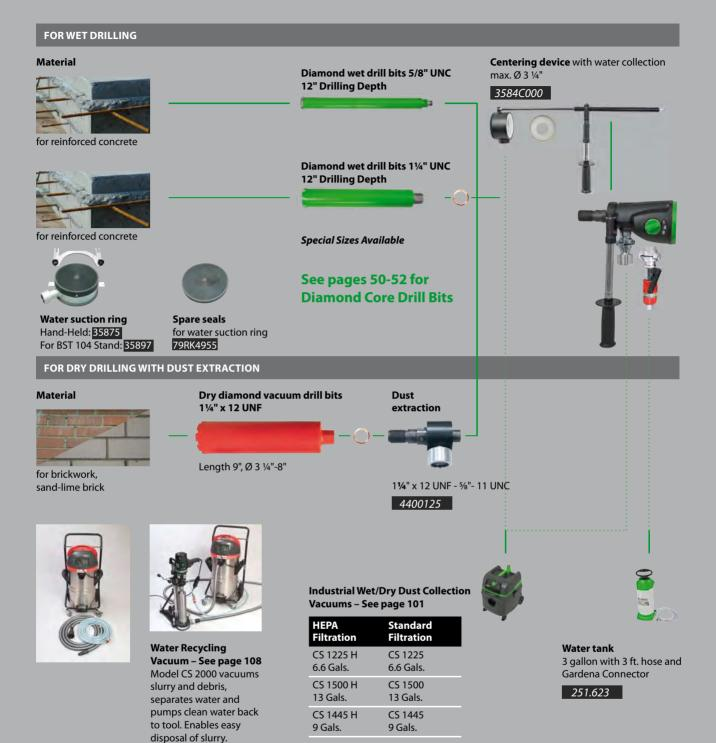


Concrete and stone drilling, grinding and sawing machines, when used with dust collection vacuums and accessories, offer additional protection to the operator. Users of this equipment should follow all OSHA and safety regulations. See page 101.









Diamond drill bits see page 50-52



35910000 **Sharpening plate** 12 5/8" x 12 5/8" x 2 1/4" 35913000



35450000 1 piece

Copper ring 1¹/₄"

Guide ring for centering device Please name order no. $+ \emptyset$

for easy removal of the drill bit

358410... + 1", 1 ¼", 1 ½", 1 5%", 2", 2 ¼", 2 ¾", 3 ¼"



Drill rig BST 182 V/S Specifications see page 42

Set: ETN 162/3 + BST 182 V/S = ETN 162/3 PSA **Specifications** see page 44

31







| SPECIFICATIONS | MODEL NO. END 712 P |
|--|--|
| Power input | 6 Amp |
| Rated voltage | 110 V ~ |
| Load speed | 0-8,000 rpm |
| No-load speed | 11,000 rpm |
| Max. drilling diameter Spindle connection | 5⁄32" to ¾" M 12 × 1.5 male |
| Weight | 5 lbs. |
| Treight | 5 165. |
| Supplied | in a molded carrying case with depth gauge, and keyless |

chuck

The fast model for up to Ø ¾"

USE:

- Wet drilling in natural stone, tiles, ceramics, porcelain, stoneware, glass, concrete
- Blind or through holes for anchors and pipe, as well as gravestones and countertops
- Dowel holes
- Tilers, stonemasons and installation companies

FEATURES:

- Electronic switch stepless speed control
- GFCI for overcurrent protection
- Optimal concentricity
- Integrated water supply
- Easy to service shaft seals are easily replaceable
- Water supply control on/off, stepless quantity control
- Lightweight, ergonomic design easy handling
- Centering device (accessory)



Starter kit no. END 712 PC (shown above) includes drill, centering device with drilling template, water suction hose with Gardena-Connector, diamond wet full drill bits 1/4", 5/16", & 3/8", sharpening block







Material



for concrete, tiles



for natural stone, stoneware



Water suction hose 35837000



Centering device with

Centering device with drilling template





Diamond wet drill bits





Water Recycling Vacuum – See

page 108

Model CS 2000 vacuums slurry and debris, separates water and pumps clean water back to tool. Enables easy disposal of slurry. Industrial Wet/Dry Dust Collection Vacuums – See page 101

| HEPA | Standard |
|------------|------------|
| Filtration | Filtration |
| CS 1225 H | CS 1225 |
| 6.6 Gals. | 6.6 Gals. |
| CS 1500 H | CS 1500 |
| 13 Gals. | 13 Gals. |
| CS 1445 H | CS 1445 |
| 9 Gals. | 9 Gals. |



Water tank 3 gallon with 3 ft. hose and Gardena Connector



EIBENSTOCK



33





SPECIFICATIONS

Power input Rated voltage Load speed Drilling diameter

Spindle connection

Weight

Supplied

MODEL NO. END 1550 P 13 Amp

110 V ~ 1,800-4,400 rpm ¼" to 2 5%" Quick change adapter and 5%" x 11 UNC adapter

7 lbs.

in a molded carrying case with bayonet quick changing adapter $G^{1/2}$ " - 5/8" UNC and gardena coupling

The versatile model for up to Ø 2 5/8" holes

USE:

- Wet drilling in natural stone, tiles, ceramic, porcelain, stoneware, glass and reinforced concrete
- Blind or through holes for fitting connectors as well as gravestones and worktops
- Anchor and mounting holes
- Ideal for construction, installation, natural stone and tiling applications

FEATURES:

- Electronics variable-speed drilling without shock, dust and vibration
- GFCI for overcurrent protection
- Stainless steel spindle for corrosion-free wet operation
- Water supply control on/off, stepless quantity control
- Quick-change system
- Can be used with drill rig BST 50V to keep stationary
- Centering device (accessory)

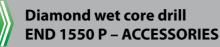
Speed regulation





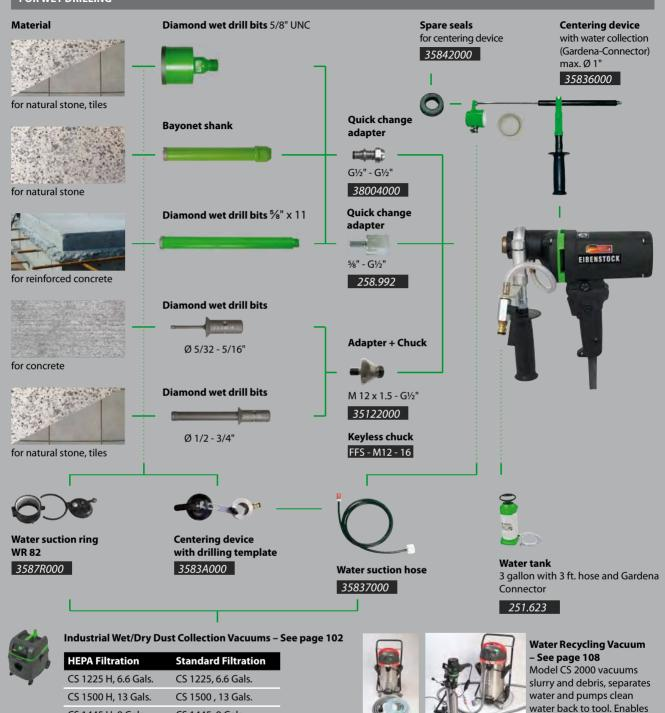
Water supply control









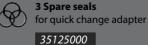


Diamond drill bits see page 50-52

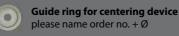
CS 1445 H, 9 Gals.



Sharpening block 8" x 4"x 2" 35910000



CS 1445, 9 Gals.



358400 ... + ¹/₄", ¹/₂", ⁵/₈", ³/₄", 1"



Drill rig BST 85 Drill rig BST 50 V

easy disposal of slurry.

specifications see page 41



 Ø 6"
 WET
 GEARS

SPECIFICATIONS

Power input Rated voltage Load speed No-load speed Drilling diameter * with drill rig

Spindle connection Collar diameter Weight

Supplied

MODEL NO. END 130/3.1 PO 15 Amp 110 V ~ 600/1,300/2,800 rpm 1,000/2,200/4,300 rpm 1. Gear 3 ¼"-6"* 2. Gear 1 ¾"-3 ¼" 3. Gear ½"-1 ¾" 5%" x 11 UNC & 1 ¼" x 7 UNC 60mm 16 lbs.

in a molded carrying case with water swivel and wrenches SW 32 + 41 Diamond wet core drill END 130/3.1 PO

The compact, robust 3-speed drill for up to Ø 6" in concrete

USE:

- Wet drilling in reinforced concrete, natural stone and asphalt especially for narrow, difficult accessible places, e.g. in pits
- Aluminium housing suitable for civil engineering
- Sanitary, heating and ventilation construction, civil engineering, landscape construction

FEATURES:

- Overload temperature control and GFCI overcurrent cut-off, optical overload indication
- Cut-off carbon brushes protects the motor
- 3-speed oil bath gearbox optimal lubrication
- Short compact design
- Complete aluminium housing
- Integrated level bubble on motor and handle
- Side handle with connection for centering device or water collection



Drill rig BST 104/60 specifications see page 41

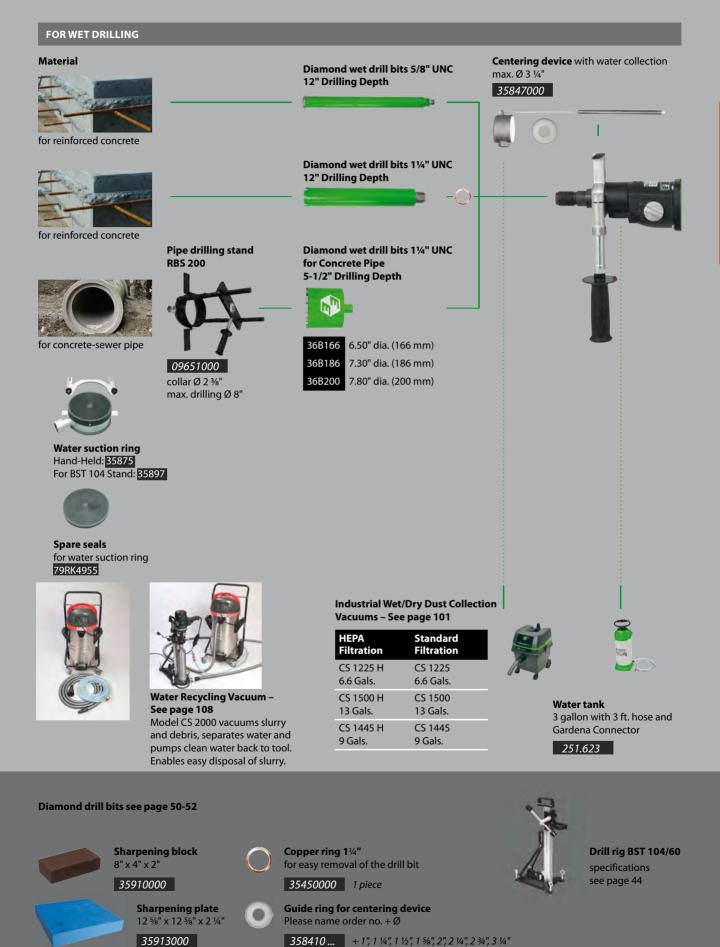


Concrete and stone drilling, grinding and sawing machines, when used with dust collection vacuums and accessories, offer additional protection to the operator. Users of this equipment should follow all OSHA and safety regulations. See page 101.










37







FEATURES OF CORE DRILL MOTORS

Our core drills have a solid and sturdy construction and can be mounted to a variety of drill rigs.



| | EBM 352/3 | PLD 450 B |
|-----------------------------|---|---|
| Power input | 20 Amp / 110 Volt | 30 Amp Circuit / 110 Volt |
| Load speed | 230/500/1,030 rpm | 190/400/840 rpm |
| Drilling diameter | up to 14" | up to 18" |
| Spindle connection | 5⁄8" x 11 UNC 1 ¼" x 7 UNC | 5⁄8" x 11 UNC 1 ¼" x 7 UNC |
| Machine connection to stand | Universal tool holder/Slide mount | Universal tool holder/Slide mount |
| Weight | 27.5 lbs. (motor only) | 28 lbs. (motor only) |
| Model no. | EBM 352/3P | PLD 450 |
| Supplied | in a box with open end wrench SW 32 + 41 | in a box with open end wrench SW 32 + 41 |

Drill up to 18" dia. in concrete, brick, block, natural stone and more.









FEATURES OF DRILL RIGS

Our assortment of drill rigs and accessories that were developed and produced with EIBENSTOCK can be used for a variety of tasks, including drilling holes up to 18".

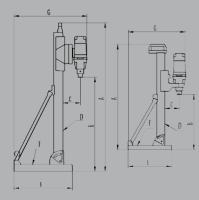
The drill rigs are very light and easy to handle and can be used by a wide spectrum of the construction industry; from civil engineering and professional drilling companies to plumbers and electricians.





| | BST 50 V* | BST 85 | BST 104/60 V* | BST 162 V* |
|----------------------------------|----------------------------|--------------------------------|---|--|
| For model nos. | END 1550 P | END 1550 P*1 ETN 2001 P*1 | ETN 2001 P*1 ETN 152 END 130/3.1 PO | ETN 2001 P*1 END 130/3.1 PO ETN 152 ETN 162 |
| Max. drilling Ø at 90° | 2 3⁄4" | 4" Vacuum 1 ¾" | 5 1⁄4" | 6" |
| Column length*1 | 11 ¼"/aluminum | 26 ¾"/aluminum | 26 ¾"/aluminum | 33 ½"/aluminum |
| Quick-mounting system | - | - | - | - |
| Universal tool holder | - | - | - | - |
| Collar mounting | Ø 53mm | Ø 60mm | Ø 60mm | Ø 60mm |
| Adjustable Angle | - | 45° to 90° | 45° to 90° | 45° to 90° |
| Weight | 15 lbs. | 15.4 lbs. | 18.7 lbs. | 23.1 lbs |
| Space saving base (anchor) | - | - | 12 5⁄8" x 9" | 12 %" x 9" |
| Combined base (anchor/vacuum) | - | 9 ¼" x 6 ¾"*² (anchor only) | anchor/vacuum | anchor/vacuum |
| Special mounting | 2 suction cups (manual) | - | - | - |

* with braces *1 Requires reducer ring #35820000 *2 Vacuum set necessary - special accessory



| dimensions | DBE 200 | ETN 162 | EBM 352 | PLD 450 B |
|--------------------|-------------------------|--------------------------------------|------------|--------------|
| А | 33 ⅔" | 41 ¼" | 43 ¾0" | 44" |
| В | 21" | 27 ¾" | 27 1⁄5" | 24 5⁄8" |
| С | 4 1⁄10" | 5" | 8" | 9 1⁄2" |
| D profile | 1 1 /5x22/5" | 1 1/ 5x2 ² /5" | 2¾x2¾" | 23/8"x23/8" |
| E | 9" | 13" | 21 ¼" | 11 1⁄2" |
| F base plate width | 6 1⁄10" | 9 | 13 ⅔" | 7 5⁄8" |
| G | 14 3⁄ 5" | 20" | 29" | 22 1⁄2" |











| | BST 182 V/S* | BST 300* | BST 300 V* | BST 352 V* | PLB 450* | PLB 450 ST* |
|----------------------------------|------------------------------------|----------------------------|-----------------------------------|---------------------------------------|-------------------------------|--------------------------------|
| For model nos. | ETN 162/3 | EBM 350 | EBM 350 | EBM 352/3 | PLD 450 B | PLD 450 B |
| Max. drilling Ø at 90° | 8" | 13 ¾" | 13 ¾" | 14" | 18" | 19 ¾" |
| Column length*1 | 39 ¼"/ aluminium | 39 ¼"/ aluminium | 39 ¼"/ aluminium | 39 ¼"/ aluminium | 39 ¼" / steel | 39 ¾" / steel |
| Quick-mounting system | x | - | - | - | - | - |
| Universal tool holder | - | x | x | x | x | x |
| Collar mounting | - | - | - | - | - | - |
| Max. inclination | 45° | 45° | 45° | 45° | 45° | 45° |
| Weight | 31 lbs. | 40.8 lbs. | 45.2 lbs. | 49.6 lbs. | 45.1 lbs. | 59.5 lbs. |
| Space saving base (anchor) | - | 17" x 13" (anchor only) | - | - | 11 ½" x 7 %" (anchor only) | 12 ¼" x 11 ¾" (anchor only) |
| Combined base (anchor/vacuum) | 13" x 9 ¾"*² anchor/vacu- um | - | 20 ½" x 13" anchor/vacu- um | 15 ¾" x 12 ¼"*² anchor/vacu- um | - | - |
| Special mounting | - | - | - | - | - | - |

* with braces *1 other lengths on request *2 Vacuum set necessary - special accessory

Machine connection:









Specifics:





BST 182 V/S and BST 352 V: mounted carriage on 4 special balls

Quick-mounting system

ersal tool holder

Collar mounting

BST 50 V: Swivel range 360°

Now up to 8" Drilling Diameter





SPECIFICATIONS **DBE 200** 18 Amp Power input 110 V ~ Rated voltage No-load speed 675 rpm 8" Max. drilling diameter Spindle connection G1/2" female + 11/4" male 31" Column length Hub 21.75" Weight 34 lbs.

Supplied

in a box with open wrench SW 32 + 41, without drill bit



Diamond core drilling unit DBE 200

The compact unit for drilling up to Ø 8"

APPLICATION:

- Wet drilling in reinforced concrete, natural stone and asphalt
- Sanitary, heating and ventilation construction, civil engineering, landscape construction

FEATURES:

- Switch with over current cut-off protection against overloading of the motor
- Cut-off carbon brushes protection of the motor
- 1-speed oil bath gearbox optimal lubrication
- Mechanical safety clutch
- Integrated water supply
- [~] Motor and rig as a complete unit
- Handy, robust and economical
- Space-saving, compact drilling unit low weight









| SPECIFICATIONS | MODEL NO. ETN 162/3 PSA/PSV |
|--|--|
| Power input Rated voltage Load speed | 19.5 Amp 110 V ~ 0-510/0-1,150/0-2,500 rpm |
| Drilling diameter | wet ½"-6 ¾" dry ½"-8" |
| Spindle connection Column length Hub Weight | 5%" x 11 UNC & 1 ¼" x 7 UNC 39 ¼" 27 %" 34 lbs. |
| Supplied | ETN 162/3 PSA = ETN 162/3 + BST 182 V/S |

without drill bit ETN 162/3 PSV: Also supplied with vacuum pump

Drill Stand Column



See pages 50-52 for Diamond Core Drill Bits

BST 182 V/S: mounted carriage on 4 special balls



The versatile combination for drilling up to Ø 6 ¾" with drill stand

USE:

- Wet drilling in reinforced concrete, natural stone and asphalt
- Dry drilling in limestone, brick, block and other abrasive materials
- Plumbing, mechanical and electrical construction, as well as civil engineering and landscape construction

FEATURES:

- Electronic soft start, temperature control and overcurrent cut-off, optical overload indication, constant speed
- Service-LED lets you know when the carbon brushes need changing (works for approx. 10 working hours before shutdown)
- 3 speed oil bath gearbox for optimal lubrication in all working positions, due to the newly developed oil pump
- Mechanical safety clutch
- Combination spindle with integrated connection for centering rod – fast, precise spot drilling
- Changing system fast conversion between wet and dry applications
- Integrated leveling indicator on the machine, as well as an additional handle and hole center indicator allow for exact drilling
- Quick-mounting system apply the motor to the drill rig without the need for tools
- Column of the rig can be adjusted to 45°
- Compact combination base fixing with anchor or vacuum (vacuum pump required)
- Feed handle changeover without any tools easy change on the jobsite
- Removable wheel axle (accessory) easy transport



The powerful unit for drilling up to Ø 14"

USE:

- Wet drilling in reinforced concrete, natural stone and asphalt
- Civil engineering

FEATURES:

- Powerful 20 Amp motor with high power reserves and a long lifetime
- Electronic soft start, temperature control and over current cut-off, optical overload indication, constant speed
- Service-LED lights up approx. 10 working hours before the carbon brushes need to be replaced
- 3 speed oil bath gearbox for optimal lubrication in all working positions, due to the developed oil pump
- Mechanical safety clutch
- PUR-construction site cable strong, for heavy duty
- Universal connection fasten the motor to the drill rig without any tools
- Integrated spirit level on the carriage, scale and hole center indicator on the drill rig - exact drilling
- Column of the rig can be adjusted to 45°
- Compact combination base fixing with anchor or vacuum (vacuum set necessary)
- Feed lever change without any tools easy change on the jobsite
- Removeable wheel axle easy transport





| SPECIFICATIONS | MODEL NO. EBM 352/3 PSA/PSV |
|--------------------|-----------------------------|
| Power input | 20 Amp |
| Rated voltage | 110 V ~ |
| Load speed | 230/500/1,030 rpm |
| Drilling diameter | 14" |
| Spindle connection | 1¼" x 7 UNC & 58" x 11 UNC |
| Column length | 39 ¼" |
| Hub | 24 ¼" |
| Weight | 77 lbs. |
| Supplied | EBM 352/3 PSA = |

EBM 352/3 + BST 352 V without drill bit

EBM 352/3 PSV: Also supplied with vacuum pump



Drill Stand Column



See pages 50-**52 for Diamond Core Drill Bits**

BST 352 V: mounted carriage on 4 special balls



The robust, powerful unit for drilling up to Ø 18"

USE:

- Wet drilling in reinforced concrete, natural stone and asphalt
- Civil engineering

FEATURES:

- Powerful 30 Amp heavy-duty motor with high power reserves and a long lifetime
- Full aluminium housing durable and resistant
- Electronic soft start, temperature control and overcurrent cut-off, optical overload indication
- 3 speed oil bath gearbox for optimal lubrication in all working positions, due to the developed oil pump
- Mechanical safety clutch
- PUR-construction site cable strong, for heavy duty use
- Universal connection fasten the motor to the drill rig without any tools
- Integrated spirit level on the carriage and scale on the drill rig – exact drilling
- Column swivel in three levels (75°/60°/45°)
- Steel column robust, stable, resistant to buckling
- Tooth rail separately exchangeable easy to maintain
- Compact base with cut-out for quick action bracing unit
- Feed lever change without any tools easy change on the jobsite
- Removeable wheel axle easy transport





SPECIFICATIONS Power input Rated voltage Load speed Drilling diameter Spindle connection Column length Hub Weight drilling unit

Supplied

620 mm 85 lbs PLD 450 SA =

190/400/840 rpm

MODEL NO. PLD 450 SA

1¼" x 7 UNC & 5/8" x 11 UNC

30 Amp

110V~

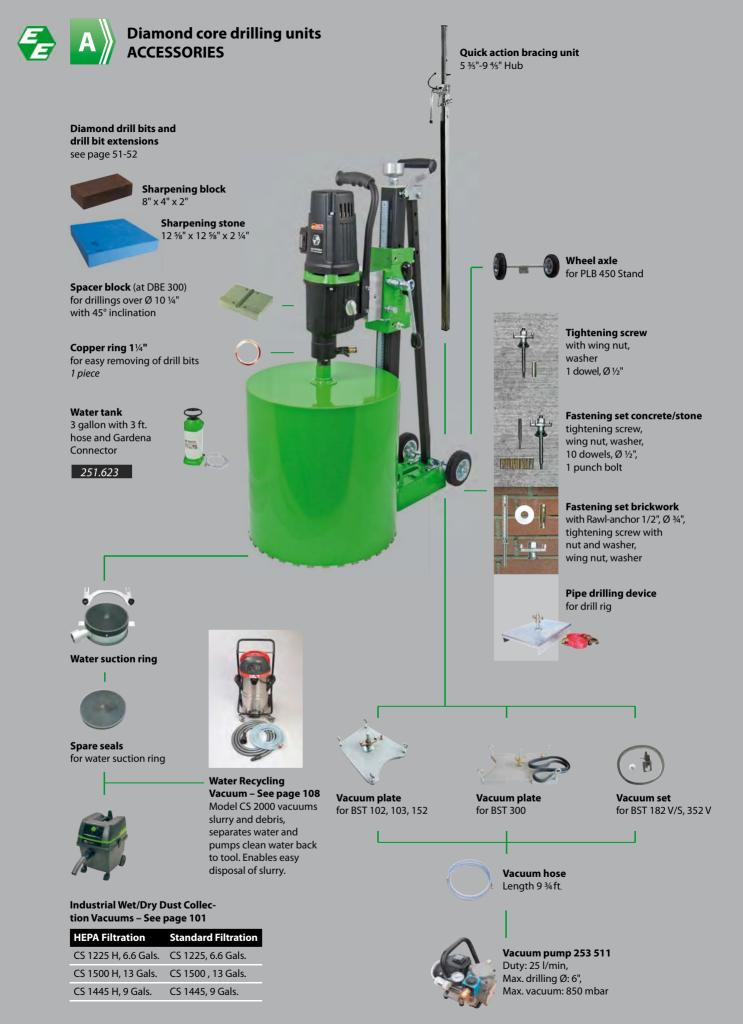
up to 18"

39"

PLD 450 SA = PLD 450 B + PLB 450 without drill bit



See pages 50-52 for Diamond Core Drill Bits



PNEUMATIC & HYDRAULIC CORE DRILLS



Hydraulic Core Drills – Hand-Held and Rig-Mounted



- Rugged 3-speed gearbox with mechanical slip clutch
- · Ideal for heavy-duty wet drilling in concrete, reinforced concrete and asphalt
- Self-regulating oil flow control required volume of 6 GPM; flow up to 13 GPM is automatically bypassed back to the tank
- Hose diameter: 1/2" ID Hose with 3/8" FF (HTMA) Couplings



| Model No. | Motor Power (HP) | Max. Drilling Dia. | Free Speed (RPM) | Speed Connecting Threads | | Weight (lbs.) | Stand |
|----------------|------------------------|-----------------------|------------------------|---|-------|------------------|--------------------------------|
| 2 1317 0030 | 3.6 | 6″ | 380/900/ 1800 | 1-1/4"x7 UNC Male 5/8"x11 UNC Male G 1/2" Female | 6 GPM | 16 | N/A |
| 2 1317 0030 SA | 3.6 | 6″ | 380/900/ 1800 | 1-1/4"x7 UNC Male 5/8"x11 UNC Male G 1/2" Female | 6 GPM | 47 | Anchor Stand |
| 2 1317 0030 SV | 3.6 | 6″ | 380/900/ 1800 | 1-1/4"x7 UNC Male 5/8"x11 UNC Male G 1/2" Female | 6 GPM | 55 | Combi Stand and Vacuum Pump |
| 2 1327 0010 SA | 4.2 | 12″ | 380/900/ 1800 | 1-1/4"x7 UNC Male G 1/2" Female Optional: 5/8"x11 | 6 GPM | 69 | Anchor Stand |
| 2 1327 0010 SV | 4.2 | 12″ | 380/900/ 1800 | 1-1/4"x7 UNC Male G 1/2" Female Optional: 5/8"x11 | 6 GPM | 82 | Combi Stand and Vacuum Pump |

Note: Hand-held core drills are intended up to a max. of 3" dia. for hand-held drilling or up to 6" dia. with a stand.

Pneumatic Core Drills – Hand-Held and Rig-Mounted

- Rugged 3-speed gearbox with mechanical slip clutch
- Ideal for heavy-duty wet drilling in concrete, reinforced concrete and asphalt
- Pneumatic power for hazardous areas and Ex zones





Rig-Mounted Model 2 1328 0050 SA

| Model No. | Motor Power (HP) | Max. Drilling Dia. | Load Speed (RPM) | CFM@ 90 PSI | Weight (lbs.) | Stand |
|----------------|------------------------|--------------------------|---------------------|----------------|------------------|----------------------------|
| 2 1333 0010 | 2.1 | 3″ | 400/900/1600 | 77 | 18 | N/A |
| 2 1333 0010 SA | 2.1 | 6″ | 400/900/1600 | 77 | 49 | Anchor Stand |
| 2 1333 0010 SV | 2.1 | 6″ | 400/900/1600 | 77 | 51 | Anchor Stand & Vacuum Pump |
| 2 1335 0010 | 3.8 | 3″ | 300/700/1350 | 123 | 21 | N/A |
| 2 1335 0010 SA | 3.8 | 6″ | 300/700/1350 | 123 | 52 | Anchor Stand |
| 2 1335 0010 SV | 3.8 | 6″ | 300/700/1350 | 123 | 54 | Anchor Stand & Vacuum Pump |
| 2 1328 0050 SA | 3.8 | 12″ | 300/700/1350 | 123 | 66 | Anchor Stand |
| 2 1328 0050 SV | 3.8 | 12″ | 300/700/1350 | 123 | 72 | Anchor Stand & Vacuum Pump |

Note: Hand-held core drills are intended up to a max. of 3" dia. for hand-held drilling or up to 6" dia. with a stand.

DIAMOND CORE DRILLING



DIAMOND CORE BITS

Water-Cooled Mini Diamond Core Bits - use with END 712 P + END 1550 P

Mini Diamond Core Bits from 5/32" to 3/4" are water cooled for long service life. Ideal for drilling hard tile, ceramic, granite and concrete.

Note: When using these bits with END 1550 P, Adapter 35122 and Keyless Chuck FFS-M12-M16 are required.

Special Features:

- Easy bit changeover with "Click and Go" keyless chuck
- Drills without cracks or spalding
- Precise holes
- Optional centering aids hold the bit steady and capture slurry

Unicore Quick-Lock Wet Diamond Core Bits – For use with END 1550 P

Unicore Quick-Lock Bayonet System Wet Diamond Core Bits are ideal for high-performance drilling in concrete, reinforced concrete and natural stone. They are ideal for drilling anchor holes and dowel holes.


Special Features:

- · Quick-lock bayonet connector standard (twist lock bayonet system is fast and easy)
- · Quick-change bit system allows fast and easy removal of the center core
- Fast penetration coring bits (run at 6000 RPM on END 1550 P)
- Thin wall diamond crown
- Drill through steel rebar in reinforced concrete

| Item No. | Diameter |
|-----------|----------|
| FF-040851 | 5/32" |
| FF-050951 | 3/16" |
| FF-065951 | 1/4" |
| FF-080951 | 5/16" |
| FF-101056 | 3/8" |
| FF-121306 | 1/2" |
| FF-161306 | 5/8" |
| FF-201306 | 3/4" |

Also available: custom-configured diamond matrix and special lengths to correspond to your application ask us for details!





| Item No. | Diameter |
|----------|----------|
| EN38600 | 3/8" |
| EN12600 | 1/2" |
| EN58600 | 5/8" |
| EN34800 | 3/4" |
| EN20300 | 20mm |
| EN78800 | 7/8" |
| EN01800 | 1" |
| EN11812 | 1-1/8" |
| EN11412 | 1-1/4" |

Also available: custom-configured diamond matrix and special lengths to correspond to your application ask us for details!

Rebar Cutters



1/2" Chuck with SDS PLUS Shank for Rebar Cutters (for up to 1" dia. cutter) -P/N 2 2409 8999

1/2" Chuck with SDS MAX Shank for Rebar Cutters – P/N XRDCMKL12



| ltem No. | Dia. |
|----------|--------|
| XRC 900 | 1/2" |
| XRC 950 | 9/16" |
| XRC 1000 | 5/8" |
| XRC 1010 | 11/16" |
| XRC 1020 | 3/4" |
| XRC 1030 | 7/8" |
| XRC 1040 | 1" |
| RB-108* | 1-1/2" |

* Not for use in 1" **Rotary Hammer Drill**

Core Bit Extension Rods for use with Diamond Core Bits

| Item No. | Ext. | Thread Connection |
|------------|------|----------------------|
| 4-AEFE-150 | 6" | 5/8" x 11 UNC |
| 4-AEFE-300 | 12" | 5/8" x 11 UNC |
| 4-AEDF-150 | 6" | 1-1/4" x 7 UNC |
| 4-AEDF-300 | 12" | 1-1/4" x 7 UNC |
| 4-AEDF-600 | 24" | 1-1/4" x 7 UNC |
| 4-AEDF-900 | 36" | 1-1/4" x 7 UNC |



P/N XRC 775

DIAMOND BITS



Unicore Wet Diamond Core Bits – Segmented

Unicore Wet Diamond Core Bits are ideal for high-performance drilling in reinforced concrete and masonry.

Special Features:

- Designed for high performance drilling in reinforced concrete and masonry
- 8mm segment height
- Diamond segments offer faster penetration and long life
- Ideal for all electric, pneumatic and hydraulic drill rigs
- Hand-held applications, less feed pressure required due to segments
- FE (5/8" x 11 UNC) or UF (1-1/4" UNC)

12" Drilling Depth 14" Overall Length



| ltem No. | Dia. | Max. RPM | Min. RPM |
|-------------|--------|-------------|-------------|
| 4CB010FE | 3/8″ | - | - |
| 4CB014FE | 1/2″ | 7960 | 4775 |
| 4CB016FE | 5/8″ | 6368 | 3820 |
| 4CB020FE | 3/4″ | 5307 | 3183 |
| 4CB022FE | 7/8″ | 4549 | 2728 |
| 4CB026FE | 1″ | 3980 | 2387 |
| 4CB030FE | 1-1/8″ | 3538 | 2122 |
| 4CB032FE | 1-1/4″ | 3184 | 1910 |
| 4CB040FE | 1-1/2″ | 2653 | 1592 |
| 4CB045UF | 1-3/4″ | 2274 | 1364 |
| 4CB052UF | 2″ | 1990 | 1194 |
| 4CB065UF | 2-1/2″ | 1592 | 955 |

| ltem No. | Dia. | Max. RPM | Min. RPM |
|-------------|--------|-------------|-------------|
| 4CB078UF | 3″ | 1327 | 796 |
| 4CB089UF | 3-1/2″ | 1137 | 682 |
| 4CB102UF | 4″ | 995 | 597 |
| 4CB112UF | 4-1/2″ | 884 | 531 |
| 4CB127UF | 5″ | 796 | 477 |
| 4CB152UF | 6″ | 663 | 398 |
| 4CB178UF | 7″ | 569 | 341 |
| 4CB204UF | 8″ | 498 | 298 |
| 4CB228UF | 9″ | 442 | 265 |
| 4CB255UF | 10″ | 398 | 239 |
| 4CB306UF | 12″ | 332 | 199 |
| 4CB314UF | 14" | 284 | 171 |
| 4CB406UF | 16" | 249 | 149 |
| 4CB458UF | 18" | 221 | 133 |

Also available: custom-configured diamond matrix and special lengths to correspond to your application – ask us for details!

Threaded Diamond Core Bits and Barrels for Deep Drilling

- Designed for deep drilling in reinforced concrete and masonry
- Ideal for electric, pneumatic and hydraulic drill rigs
- Threaded barrels from 12" to 48" long
- 1" through 6-1/2" dia. threaded bits have a .187" segment
- 7" through 10" dia. threaded bits have a .250" segment

Also available: customconfigured diamond matrix to correspond to your application – ask us for details!



Ideal for special applications

| Dia. | Threaded Diamond Bit | 1-1/4" x 7 Threaded Cap | 12" Core Barrel | 24" Core Barrel | 36" Core Barrel | 48" Core Barrel |
|--------|-------------------------|----------------------------|--------------------|--------------------|--------------------|--------------------|
| 1" | TCB026 | TCB026-CAP | TCB026-12 | TCB026-24 | TCB026-36 | TCB026-48 |
| 1-1/4" | TCB032 | TCB032-CAP | TCB032-12 | TCB032-24 | TCB032-36 | TCB032-48 |
| 1-1/2" | TCB040 | TCB040-CAP | TCB040-12 | TCB040-24 | TCB040-36 | TCB040-48 |
| 2" | TCB052 | TCB052-CAP | TCB052-12 | TCB052-24 | TCB052-36 | TCB052-48 |
| 2-1/4" | TCB057 | TCB057-CAP | TCB057-12 | TCB057-24 | TCB057-36 | TCB057-48 |
| 2-1/2" | TCB065 | TCB065-CAP | TCB065-12 | TCB065-24 | TCB065-36 | TCB065-48 |
| 3" | TCB078 | TCB078-CAP | TCB078-12 | TCB078-24 | TCB078-36 | TCB078-48 |
| 3-1/2" | TCB089 | TCB089-CAP | TCB089-12 | TCB089-24 | TCB089-36 | TCB089-48 |
| 4" | TCB102 | TCB102-CAP | TCB102-12 | TCB102-24 | TCB102-36 | TCB102-48 |
| 5" | TCB127 | TCB127-CAP | TCB127-12 | TCB127-24 | TCB127-36 | TCB127-48 |
| 6" | TCB152 | TCB152-CAP | TCB152-12 | TCB152-24 | TCB152-36 | TCB152-48 |
| 7" | TCB178 | TCB178-CAP | TCB178-12 | TCB178-24 | TCB178-36 | TCB178-48 |
| 8" | TCB204 | TCB204-CAP | TCB204-12 | TCB204-24 | TCB204-36 | TCB204-48 |
| 9" | TCB228 | TCB228-CAP | TCB228-12 | TCB228-24 | TCB228-36 | TCB228-48 |
| 10" | TCB255 | TCB255-CAP | TCB255-12 | TCB255-24 | TCB255-36 | TCB255-48 |



DIAMOND BITS

Unicore Dry Diamond Core Bits – Segmented

Special Features:

- Quickly drills through block and brick with no water
- 7mm segment height
- Diamond segments offer faster penetration and long life
- 5/8" x 11 female thread
- Hand-held applications, less feed pressure required due to segments

| Item No. | Size Description 5/8"-11 | Max. RPM | Min. RPM |
|------------|-----------------------------|-------------|-------------|
| 4CB026-Dry | 1" dia. X .110 | 6000 | 2300 |
| 4CB032-Dry | 1-1/4" dia. X .110 | 6000 | 2300 |
| 4CB040-Dry | 1-1/2" dia. X .110 | 5000 | 1600 |
| 4CB045-Dry | 1-3/4" dia. X .110 | 5000 | 1600 |
| 4CB052-Dry | 2" dia. X .118 | 5000 | 1200 |
| 4CB057-Dry | 2-1/4" dia. X .118 | 5000 | 1200 |
| 4CB065-Dry | 2-1/2" dia. X .118 | 5000 | 1200 |
| 4CB078-Dry | 3" dia. X .118 | 5000 | 800 |
| 4CB089-Dry | 3-1/2" dia. X .118 | 5000 | 800 |
| 4CB102-Dry | 4" dia. X .125 | 5000 | 700 |
| 4CB108-Dry | 4-1/4" dia. X .125 | 5000 | 700 |
| 4CB112-Dry | 4-1/2" dia. X .125 | 5000 | 700 |
| 4CB127-Dry | 5" dia. X .125 | 3500 | 700 |
| 4CB152-Dry | 6" dia. X .125 | 2500 | 600 |

9" Drilling Depth



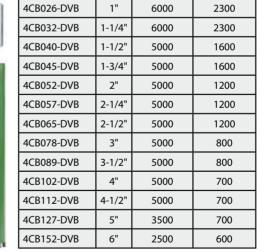
Dry Diamond Vacuum Bits – for cured concrete and masonry

Item No.

Dry vacuum bits are for cured concrete and masonry. They are not used in reinforced concrete where the steel is heavier than wire mesh. Dry vacuum bits must be used with a dry vacuum swivel.

Special Features:

- Quickly drills through block and brick with no water
- Drill depth up to 9"
- Diamond segments offer faster penetration and long life
- 1-1/4 12 female threaded hub
- Hand-held applications, less feed pressure required due to segments



Dia.

Max. RPM

Min. RPM



CARBIDE CORE BITS & SLURRY VACUUM



Carbide-Tipped Plate Cutters

- Designed for use in a core drill when a combination of concrete and steel is being drilled
- Cuts through steel plate, embedded rebar, or even wire mesh
- Can be used wet with a small amount of water, or dry
- Withstands rough usage

Note: All diameters are nominal, exact tolerances upon request.

Carbide-Tipped Plate Cutters

- 11" Usable Length
- 13-1/2" Overall Length
- 5/8"-11 hub thread size

| ltem No. | Dia. |
|-----------|--------|
| CSPC-1202 | 1/2″ |
| CSPC-1203 | 5/8″ |
| CSPC-1204 | 3/4″ |
| CSPC-1205 | 7/8″ |
| CSPC-1206 | 1″ |
| CSPC-1207 | 1-1/8″ |
| CSPC-1208 | 1-1/4″ |
| CSPC-1209 | 1-3/8″ |
| CSPC-1210 | 1-1/2″ |
| CSPC-1211 | 1-5/8″ |

Carbide-Tipped Plate Cutters

- 12" Usable Length
- 14-3/4" Overall Length
- 1-1/4" x 7 hub thread size

| ltem No. | Dia. | Item No. | Dia |
|-----------|--------|-----------|------|
| CSPC-1212 | 1-3/4″ | CSPC-1224 | 4-1/ |
| CSPC-1278 | 1-7/8″ | CSPC-1219 | 4-1/ |
| CSPC-1213 | 2″ | CSPC-1225 | 5″ |
| CSPC-1221 | 2-1/4″ | CSPC-1220 | 5-1/ |
| CSPC-1214 | 2-1/2″ | CSPC-6500 | 6″ |
| CSPC-1215 | 2-3/4″ | CSPC-7000 | 7″ |
| CSPC-1216 | 3″ | CSPC-8000 | 8″ |
| CSPC-1222 | 3-1/4″ | CSPC-9000 | 9″ |
| CSPC-1217 | 3-1/2″ | CSPC-1000 | 10 |
| CSPC-1218 | 3-3/4″ | CSPC-1100 | 11 |
| CSPC-1223 | 4″ | CSPC-1200 | 12 |

CS 2000 Water Recycling and Slurry Containment Vacuum

Separates water and contains slurry

Ideal for core drills and other concrete power tools. Vacuums slurry and debris, separates water and pumps clean water back to tool. Enables easy disposal of slurry.

See page 108 for more details.





WATER RECYCLING & SLURRY CONTAINMENT VACUUM

CS 2000 Water Recycling System:

- Portable Water Supply
- Wet/Dry Vacuum
- Slurry Containment System

Ideal for use with Concrete Core Drills and other Wet-working Tools

The **CS 2000** saves time and money, benefiting both the environment and your bottom line.

Work Faster – With both a portable water supply and a continuous loop system, you will conserve water and save time normally used for refilling portable pumps.

Work Cleaner - The slurry containment and vacuum system keeps the work area clean and dry - spend less time cleaning up. Ideal for indoor and outdoor applications such as hospitals, office buildings, factories, patios and more.

Work More Environmentally Friendly – Slurry is contained in a porous filter bag, allowing for safe, easy, proper waste disposal.

FEATURES:

Weight

Supplied

Dimensions

- Powerful 17 amp motor, 7 gallon water capacity
- Integrated sump pump delivers water from tank to tool
- Vacuum suction brings water back to the tank into a porous filter bag
- Slurry and debris are captured and the clean water flows back into the tank for delivery back to the tool
- Slurry contained in a porous filter bag, allowing for safe, easy, proper waste disposal
- Continuous loop system conserves water and saves time when compared to refilling portable pumps



The CS 2000 vacuum features:

Integrated Submersible Sump Pump with Replaceable Filter Sleeve Powerful, robust operation has a flow rate of 78 GPM at level and a maximum water lift of 18 feet. Delivery is 10.5 GPM at 10 feet.



Secure, Reliable Connections

Power cable plug for sump pump and water recycling or discharge hose connection.

Heavy-duty Seals

Heavy-duty plugs seal vacuum for normal wet/dry cleaning and transport.





Above: Integrated sump pump

can recycle or discharge water.



Two switches operate motor and pump independently. Power socket for integrated sump pump.

When wet drilling, cutting or grinding, water can be continuously pumped to the work area, then vacuumed and filtered in the tank.

Water collection ring allows vacuum attachment.

Stainless steel canister can either be tilted (left) or lifted out of cart (right).

Large wheels, locking front casters, 26-ft. power cord and removable handle allow for easy maneuverability and transport.



| MODEL NO. CS 2000 |
|--|
| 17 Amp, 115 VAC/60Hz, 1-phase (includes 11 Amp Vac motor and 6 Amp sump pump) |
| 7 gallons |
| 78 GPM at ground level 10.5 GPM at 10 ft. discharge height |
| 18 ft. max. discharge height |
| 14.5 PSI (pump delivery) |
| 150 CFM |
| 13 gallons |
| Stainless steel tank with cart |
| |

20.5" W x 21.6" L x 39.5" H

59 lbs Vacuum hose, water recycling/discharge hose, slurry filter bags and owner's manual

See page 108 for accessories and more information.